## 2021 **Management Board Meeting Dates**

March

28 29 30

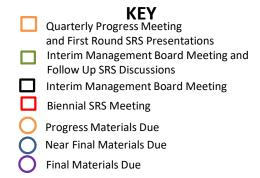
**February** 

24 25 26 27 28 29 30

January

26 27 28 29 30

				-																					-		
S	M	Т	W	т	F	S	S	M	Т	W	Т	F	S	S	M	Т	W	Т	F	S	S	M	Т	W	Т	F	5
					1	2		1	2	3	4	5	6		1	2	3	4	5	6					_1	2	(
3	4	5	6	7	8	9	7	8	9	10	11	12	13	7	8	9	10		12	13	4	5	6	7	8	9	1
10	11	12	13	14	15	16	14	15	16	17	18	19	20	14	15	16	17	18	19	20	11	12	13	14	15	16	1
17	18	19	20	21	22	23	21	22	23	24	25	26	27	21	22	23	24	25	26	27	18	19	20	21	22	23	2
24	25	26	27	28	29	30	28							28	29	30	31				25	26	27	28	29	30	
31																											
			May	/					,	Jun	е						July	1					A	ugu	st		
S	M	Т	W	Т	F	S	S	M	Т	W	Т	F	S	S	M	Т	W	Т	F	S	S	M	Т	W	Т	F	
						1			1	2	3	4	5					1	2	3	1	2	3	4	5	6	
2	3	4	5	6	7	8	6	7	8	9	10	11	12	4	5	6	7	8	9	10	8	9	10	11	12	13	
9	10	11	12	13	14	15	13	14	15	16	17	18	19	11	12	13	14	15	16	17	15	16	17	18	19	20	:
16	17	18	19	20	21	22	20	21	22	23	24	25	26	18	19	20	21	22	23	24	22	23	24	25	26	27	1
23	24	25	26	27	28	29	27	28	29	30				25	26	27	28	29	30	31	29	30	31				
30	31																										
		Car	ton	ah ai					0	ot o b						No		bor					Do		bor		
127		Sep		ibei		12	120	25	0	ctok	ei	200	1121	120	6.6	NO	veii	ber	-	12	125	30	Dec		ber	-	
S	М	Т	W	2	3	4	S	М	Т	W	Т	_ F	2	S	M	2	3	<b>(4)</b>	F	6	S	М	Т	W		3	_
г	0	7	0	_	_	-	0	4	г	0	7	0	100.00	7	0				5		_	0	7				
5	6	7	8	9		11	3	4	5	6	4	8	9	7	8	9	10			13	5	6		(8)		10	
12	13			16		18	10	11	12		14		16	14	15	16	17	18	19	20	12	13	14	15	16	17	3
19	20	21			24	25	17	18	19		21			21	22		24	25	26	27	19	20	21	22		24	2
00	$^{\circ}$	00					0.4							00	00	00					00	07	00	00	00	~ .	



#### **FEBRUARY QPM**

#### **Local Action**

- Tree Canopy

April

26 27 28 29 30 31

- Local Leadership
- Land Use Meth./Metrics
- Land Use Options

#### **AUGUST QPM**

#### **Healthy Watersheds**

- **Health Watersheds**
- **Protected Lands**
- Stream Health and Brook
- Trout
- Fish Habitat
- Fish Passage

## **NOVEMBER QPM**

**MAY QPM** 

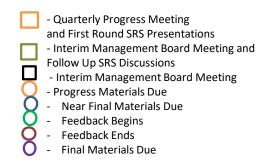
**Biennial Review Meeting** 

#### **Aquatic Life**

- Blue Crab Abundance
- Blue Crab Management
- SAV
- Oysters
- Forage Fish

**2022 Management Board Meeting Dates** 

January								February									March						April							
S	M	Т	W	Т	F	S	5	N	1	T V	٧	Т	F	S	S	M	Т	W	T	F	S	s	M	Т	W	T	F	S		
						1				1 2	2	3	4	5			1	2	3	4	5						1	2		
2	3	4	5	6	7	8	6	7		8 9		10	11	12	6	7	8	9	10	11	12	3	4	5	6	7	8	9		
9	10	11	12	13	14	15	1	3 1	4 1	15 1	6 1	17	18	19	13	14	15	16	1/	18	19	10	11	12	13	14	15	16		
16	17	18	19	20	21	22	2						25	26	20	21	22	23	24	25	26	17	18	19	20	21	22	23		
23	24	25	26		28	29	2				.0 2			20	27	28	29	30	31	20	20	24	25	26		28	29	30		
	31	25	20	21	20	20	_	1 2	9						21	20	20	00	01			27	20	20	21	20	23	30		
00																														
May							June								July							August								
S	М	Т	w	Т	F	S	8	N	1	T V	V	Т	F	S	s	M	Т	w	Т	F	S	s	М	Т	W	Т	F	S		
1	2	3	4	5	6	7				-	1 _	2	3	4						1	2		1	2	3	4	(5)	6		
8	9	10	11	12	13	14	5	6		7	3	9	10	11	3	4	5	6	7	8	9	7	8	9	10	11	12	13		
15	16	17	18	19	20	21	1	2 1	3 1	4 1		16	17	18	10	11	12	13	14	15	16	14	15	16	17	18	19	20		
22	23	24	25	26	27	28	1	9 2	0 2	21 2	2 2	23	24	25	17	18	19	20	21	22	23	21	22	23	24	25	26	27		
29	30	31					2			28 2	9 3	30			24	25	26	27	28	29	30	28	29	30	31					
							_	_							31															
September							October								November							December								
S		444.0			_	c				T 1	"	-	F	c	•				T	_	•		М			T		c		
5	М	Т	W	T	2	3	_ 5	N			V	•		S		M	4	2 2	3	4	5	s	M	Т	W	-1	<b>F</b>	3		
4	г	C	7	0			,			A 1	_	_	7	0	0	7	0		1000			4	г	0	(7)	8	125 - 125			
4	5	6		8	9	10	2	100		-	•	6	1	8	6	1	8	9	10	11	12	4	5	6		100	9	10		
11	12	13	(14)	15	16	17	9					13	14	15	13	14	15	16	1/		19	11	12	13	14	15	16	17		
18	19	20	21	22	23	24	1				9 2	20	21	22	20	21	22	23	24	25	26	18	19	20	21	22	23	24 31		
25	26	27	28	29	30		2	3 2						29	27	28	29	30				25	26	27	28	29	30			



# Outcomes for SRS Presentations: (discussion the following month)

#### **FEBRUARY QPM**

#### Stewardship

- Citizen Stewardship
- Public Access
- Diversity

## MAY QPM

#### Next Gen. Stewards

- Student Env. Literacy
- Env. Literacy Planning
- Sustainable Schools

#### **AUGUST QPM**

#### **Clean Water**

- Toxics Policy/Prevent.
- - -
- Toxics Research
- 2017/25 WIPs
- Standards Attainment
- Forest Buffers

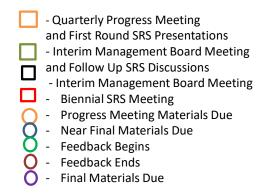
## NOVEMBER QPM

#### **Change & Resiliency**

- Wetlands
- Black Duck
- Climate Resiliency Mntr
- Climate Resiliency

2022

	2023												
Management Board Meeting Dates													
January February March April													
S M T W T F	S S M	TWTFS	S M T W T F	S S M T W T F S									
1 2 3 4 5 6	7	1 2 3 4	1 2 3	4 1									
8 9 10 11 12 13	14 5 6	7 8 9 10 11	5 6 7 8 9 10	11 2 3 4 5 6 7 8									
15 16 17 18 19 20	21 12 13	14 15 16 17 18	12 13 14 15 16 17	18 9 10 11 12 13 14 15									
22 23 24 25 26 27		21 22 23 24 25	19 20 21 22 23 24	25 16 17 18 19 20 21 22									
29 (30) 31	26 27	28	26 27 28 29 30 31	23 24 25 26 27 (28) 29									
				30									
May		June	July	August									
S M T W T F	S S M	T W T F S	S M T W T F	S S M T W T F S									
1 2 3 4 5	6	1 2 3		1 1 2 3 4 5									
7 8 9 10 11 12	13 4 5	6 7 8 9 10	2 3 4 5 6 7	8 6 7 8 9 10 11 12									
14 15 16 17 18 19	20 11 12	13 14 15 16 17	9 10 11 12 13 14	15 13 14 15 16 17 18 19									
21 22 23 24 25 26		20 21 22 23 24	16 17 18 19 20 21	22 20 21 22 23 24 25 26									
28 29 30 31	25 26	27 28 29 30	23 24 25 26 27 28	29 27 28 29 30 31									
			30 31	-									
				-									
September		October	November	December									
S M T W T F	s s M	T W T F S	S M T W T F	S S M T W T F S									
1	2 1 2	3 4 5 6 7	1 2 3	4 1 2									
3 4 5 6 7 8	9 8 9	10 11 12 13 14	5 6 7 8 9 10	11 3 4 5 6 7 8 9									
10 11 12 13 14 15	16 15 16	17 18 19 20 21	12 13 14 15 16 17	18 10 11 12 (13) 14 15 16									
17 18 19 20 21 22	23 22 23	24 25 26 27 28	19 20 21 22 23 24	25 17 18 19 20 21 22 23									
24 25 26 27 28 29	30 29 30	31	26 27 28 29 30	24 25 26 27 28 29 30									
				31									



## **Outcomes for SRS Presentations:** (discussion the following month)

### **FEBRUARY QPM**

#### **Local Action**

- Tree Canopy
- Local Leadership
- Land Use
- Meth./Metrics
- Land Use Options

## **MAY QPM**

**Biennial Review Meeting** 

## **AUGUST QPM**

#### **Healthy Watersheds**

- **Healthy Watersheds**
- Protected Lands
- Stream Health/Brook Tr.
- Fish Habitat
- Fish Passage

### **NOVEMBER QPM**

#### **Aquatic Life**

- Blue Crab Abundance
- Bl. Crab Mgmt.
- SAV
- Oysters
- Forage Fish